

# PRODUCT PORTFOLIO

The Leader/In Fresh Food Display Cases

February 2025



DRY

Dry

Heated

Refrigerated

### **ITALIAN GLASS SERIES**

Page 4	Dry & Refrigerated Service Bakery & Deli
Page 5	Dry & Refrigerated Self-Serve Bakery & Deli
Page 6	Dry & Refrigerated Self-Serve & Service Countertop Bakery & Deli
Page 7	Heated Base & Countertop Service Bakery & Deli

# **CURVED GLASS SERIES**

Pages 8–9 Bakery & Deli

### **STRAIGHT GLASS SERIES**

Pages 10-11 Bakery & Deli

#### **VISION SERIES**

Pages 12–13	Self-Serve Dry & Refrigerated
Page 14	Self-Serve Heated
Page 15	Self-Serve Heated, Dry, & Refrigerated Slide-In
Page 16	Self-Serve Flex Display Cases
Page 17	Self-Serve Refrigerated Slim Line
Page 18	Self-Serve Refrigerated Milk

### SPECIALTY DISPLAY CASES

Page 19	Multi-Purpose Milk
Page 19	High-Profile Multi-Deck
Page 20	Low Profile
Page 21	Island
Page 22	End Cap
Page 23	Hybrid
Page 24	Convertible Service Over Refrigerated Self-Serve
Page 25	Prepared Foods
Page 26	Versatile Service Top
Page 27	Sandwich or Salad Prep Over Refrigerated
Page 28	Countertop

### UNDER-COUNTER & IN-COUNTER DISPLAY CASES

Page 28 Under-Counter/In-Counter Refrigerated Self-Serve

### QUICK SHIP AND ELEMENTS DISPLAY CASES

- Page 30 Vision Series Quick-Ship
- Page 30 Elements Countertop
- Page 30 Elements Low Profile
- Page 30 Elements Convertible Self Serve Over Refrigerated Self-Serve
- Page 30 Elements Island

### **DISPLAY CASE APPLICATIONS**

Page 31 Display Case Application Images



In today's competitive market, making your food, snacks, and beverages stand out is essential. **Federal Industries** offers premium display cases, meticulously designed to showcase your bakery items, deli products, and grab-and-go options in the most appealing way.

Recognizing that every store has unique needs, **Federal Industries** provides customizable display cases that seamlessly integrate with your decor and specific requirements. Whether you need refrigerated, dry, or heated display cases in service or self-serve styles, we engineer solutions that deliver exceptional performance and meet all industry standards.

Our rigorous testing ensures reliability and ease of maintenance, allowing you to focus on what matters most: serving your customers. With **Federal Industries**' expertly crafted display solutions, you can create an eye-catching presentation that enhances the customer experience and boosts sales.

Trust **Federal Industries** to deliver the innovation, customization, and expert craftsmanship you need to stay ahead of the competition.

### ANTI-MICROBIAL POWDER COATING

Federal Industries has added anti-microbial technology to its powder coating. This new technology slowly uses silver ions, which help protect the cured paint film from the growth of microbes. This process helps in preventing discoloration, unpleasant odors, and degradation/corrosion, caused by the build-up of bacteria on coated surfaces. It is exceptionally durable and resistant to elevated temperatures (up to 100°C), even if the surface has been subjected to wear and exterior exposure.

\*Antimicrobial is limited to the treated surface. Visit our website at www.federalind.com for more information

### WARRANTY AND PARTS

Please visit our website at: www.federalind.com/warranty

### **NON-WARRANTY PARTS SALES**

Federal Industries is proud to partner with Parts Town for all your non-warranty parts sales. Whether it's part identification, pricing, or lead times, Parts Town is your source for Genuine Federal Industries parts.

Toll Free 800-438-8898 • Fax 888-513-0259 Email: customerservice@partstown.com



The Signature of Quality\_



Model ITR4834-B18

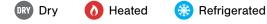


### Model ITD4834-B18



Model ITD3634-B18

MODEL	(L X D X H)	ELECTRICAL	SHIP WEIGHT
REFRIGERATE	D SERVICE 🛞		
ITR3626-B18	36" x 30.75" x 44"	120/60/1	625
ITR4826-B18	48" x 30.75" x 44"	120/60/1	680
ITR6026-B18	60" x 30.75" x 44"	120/60/1	820
ITR3634-B18	36" x 30.75" x 52"	120/60/1	650
ITR4834-B18	48" x 30.75" x 52"	120/60/1	820
ITR6034-B18	60" x 30.75" x 52"	120/60/1	930
DRY SERVICE	DRY		
ITD3626-B18	36" x 30.75" x 44"	120/60/1	550
ITD4826-B18	48" x 30.75" x 44"	120/60/1	640
ITD6026-B18	60" x 30.75" x 44"	120/60/1	815
ITD3634-B18	36" x 30.75" x 52"	120/60/1	575
ITD4834-B18	48" x 30.75" x 52"	120/60/1	771
ITD6034-B18	60" x 30.75" x 52"	120/60/1	773
OPTIONS			
Laminate Base			
Formica®	Standard Offerings (Finishings	Ending in -58, -NT and -4	3)
	Standard Offerings (Finishings		,
Stainless Steel Exte	rior		
6" Legs			
6" Legs with Skirt			
Recessed Casters (	Includes Cord and Plug)		
4" Caster (Includes	Cord and Plug)		
Seismic Legs			
Reflective Sliding G	lass Rear Doors (Pair)		
Front Air Intake and	Discharge (N/A Dry Display Cas	es)	
Remote Refrigeratio	n with Indoor Condensing Unit		
Remote Refrigeratio	n with Outdoor Condensing Unit	(EEV Included)	
Remote Refrigeratio	n without Compressor (EEV Inclu	ided)	
All 17" Deep Shelve	S		
Stainless Steel She	ving (Per Tier)		
Reflective Glass End	ds (Pair)		
Joining Kit for Conti	nuous Line-Ups		
Available	with Dividers Only (N/A with Cas	ters)	
Cord and Plug (Star	ndard on ITD Models)		
Front Glass Lock Se			



### **Product Portfolio**



## **ITALIAN GLASS SERIES**

MODEL	(L X D X H)	ELECTRICAL	SHIP WEIGHT
REFRIGERATED	SELF-SERVE (OPEN FF	RONT) 🛞	
ITRSS3626-B18	36" x 33" x 44"	120/60/1	625
ITRSS4826-B18	48" x 33" x 44"	120/60/1	680
ITRSS6026-B18	60" x 33" x 44"	208-240/60/1	820
ITRSS3634-B18	36" x 33" x 52"	120/60/1	650
ITRSS4834-B18	48" x 33" x 52"	120/60/1	800
ITRSS6034-B18	60" x 33" x 52"	208-240/60/1	930
DRY SELF-SERVI	e (open front) 🛛 🖤		
ITDSS3626F-B18	36" x 30.75" x 44"	120/60/1	550
ITDSS4826F-B18	48" x 30.75" x 44"	120/60/1	640
ITDSS6026F-B18	60" x 30.75" x 44"	120/60/1	700
ITDSS3634F-B18	36" x 30.75" x 52"	120/60/1	575
ITDSS4834F-B18	48" x 30.75" x 52"	120/60/1	690
ITDSS6034F-B18	60" x 30.75" x 52"	120/60/1	800
DRY SELF-SERVI	E (FRONT SLIDING DO	ORS) 🐨	
ITDSS3626-B18	36" x 30.75" x 44"	120/60/1	550
ITDSS4826-B18	48" x 30.75" x 44"	120/60/1	640
ITDSS6026-B18	60" x 30.75" x 44"	120/60/1	700
ITDSS3634-B18	36" x 30.75" x 52"	120/60/1	575
ITDSS4834-B18	48" x 30.75" x 52"	120/60/1	690
ITDSS6034-B18	60" x 30.75" x 52"	120/60/1	800
OPTIONS			
Laminate Base			
Formica® S	tandard Offerings (Finishings	Ending in -58, -NT and -4	3)
Wilsonart®	Standard Offerings (Finishings	s Ending in -38 and -60)	
Stainless Steel Exteric	or		
6" Legs			
6" Legs with Skirt			
Recessed Casters (Inc	cludes Cord and Plug)		
4" Caster (Includes Co	ord and Plug)		
Seismic Legs			
Reflective Sliding Glas	· ,		
	ischarge (N/A Dry Display Cas	ses)	
U	with Indoor Condensing Unit		
	with Outdoor Condensing Unit		
	without Compressor (EEV Incl	uded)	
	(N/A on ITRSS Models)		
Stainless Steel Shelvin			
Reflective Glass Ends			
Joining Kit for Continu		atoro)	
	th Dividers Only (N/A with Cas	sters)	
• •	ard on ITDSS Models)		
Rear Wrap Board	les Rear Door Lock) (ITRSS O	inly)	
	ies near Door Lock) (IIIn33 U	111y)	



Model ITRSS4834-B18 - Open Front



Model ITDSS4834-B18 - Front Sliding Doors



# The Signature of Quality



Model ITRSS4834 -Open Front Counter not included



Model ITDSS4834 - Front Sliding Doors

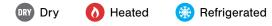


Model ITD4826 Counter not included

# **ITALIAN GLASS SERIES**

# **COUNTERTOPS**

MODEL	(L X D X H)	ELECTRICAL	SHIP WEIGH
REFRIGERATE	D SELF-SERVE (OPEN F	RONT) – DROP-IN  🍪	
ITRSS3626	36" x 33" x 26"	120/60/1	537
ITRSS4826	48" x 33" x 26"	120/60/1	720
ITRSS6026	60" x 33" x 26"	208-240/60/1	800
ITRSS3634	36" x 33" x 34"	120/60/1	586
ITRSS4834	48" x 33" x 34"	120/60/1	770
ITRSS6034	60" x 33" x 34"	208-240/60/1	850
DRY SELF-SER	VE (OPEN FRONT)		
ITDSS3626F	36" x 30" x 26"	120/60/1	250
ITDSS4826F	48" x 30" x 26"	120/60/1	325
ITDSS6026F	60" x 30" x 26"	120/60/1	450
ITDSS3634F	36" x 30" x 34"	120/60/1	275
ITDSS4834F	48" x 30" x 34"	120/60/1	350
ITDSS6034F	60" x 30" x 34"	120/60/1	475
DRY SELF-SER	VE (FRONT SLIDING DO	ORS) 💵	
ITDSS3626	36" x 30" x 26"	120/60/1	350
ITDSS4826	48" x 30" x 26"	120/60/1	410
ITDSS6026	60" x 30" x 26"	120/60/1	550
ITDSS3634	36" x 30" x 34"	120/60/1	500
ITDSS4834	48" x 30" x 34"	120/60/1	450
ITDSS6034	60" x 30" x 34"	120/60/1	625
REFRIGERATE	D SERVICE – DROP-IN	*	
ITR3626	36" x 30" x 26"	120/60/1	558
ITR4826	48" x 30" x 26"	120/60/1	720
ITR6026	60" x 30" x 26"	120/60/1	800
ITR3634	36" x 30" x 34"	120/60/1	696
ITR4834	48" x 30" x 34"	120/60/1	841
ITR6034	60" x 30" x 34"	120/60/1	850
DRY SERVICE	DRY		
ITD3626	36" x 30" x 26"	120/60/1	359
ITD4826	48" x 30" x 26"	120/60/1	410
ITD6026	60" x 30" x 26"	120/60/1	550
ITD3634	36" x 30" x 34"	120/60/1	407
TD4834	48" x 30" x 34"	120/60/1	450
ITD6034	60" x 30" x 34"	120/60/1	625
OPTIONS			
	lass Rear Doors (Pair)		
	on with Indoor Condensing Unit		
Remote Refrigeratio	on with Outdoor Condensing Uni	t (EEV Included)	
Remote Refrigeratio	on without Compressor (EEV Inc	luded)	
All 17" Deep Shelve	es (N/A on ITRSS Models)		
Stainless Steel She	lving (Per Tier)		
Reflective Glass En	ds (Pair)		
Joining Kit for Cont	inuous Line-Ups		
Available	with Dividers Only		
Cord and Plug (Sta	ndard on ITDSS Models)		
Front Glass Lock S	et (N/A on ITRSS and ITDSS)		
	ludes Rear Door Lock) (ITRSS (		



### **Product Portfolio**



# **ITALIAN GLASS SERIES**

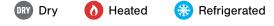
MODEL	(L X D X H)	ELECTRICAL	SHIP WEIGHT
HEATED SERVI	CE 🚺		
ITH3626-B18	36 x 30.75 x 44	208-240/60/1	625
ITH4826-B18	48 x 30.75 x 44	208-240/60/1	680
ITH6026-B18	60 x 30.75 x 44	208-240/60/1	820
ITH3634-B18	36 x 30.75 x 52	208-240/60/1	650
ITH4834-B18	48 X 30.75 X 52	208-240/60/1	820
ITH6034-B18	60 X 30.75 X 52	208-240/60/1	930
HEATED SERVI	CE COUNTERTOP 🚺		
ITH3626	36 x 30 x 26	208-240/60/1	558
ITH4826	48 X 30 X 26	208-240/60	720
ITH6026	60 X 30 X 26	208-240/60/1	800
ITH3634	36 X 30 X 34	208-240/60/1	696
ITH4834	48 X 30 X 34	208-240/60/1	841
ITH6034	60 X 30 X 34	208-240/60/1	850
OPTIONS			
Laminate Base			
Formica®	Standard Offerings (Finishings	Ending in -58, -NT and -43	3)
Wilsonart	® Standard Offerings (Finishing)	gs Ending in -38 and -60)	
Stainless Steel Exte	rior (N/A Countertop Display C	ases)	
6" Legs (N/A Count	ertop Display Cases)		
6" Legs with Skirt (I	N/A Countertop Display Cases)		
Recessed Casters (	Includes Cord and Plug)		
4" Caster (Includes	Cord and Plug) (N/A Counterto	p Display Cases)	
Seismic Legs (N/A	Countertop Display Cases)		
Reflective Sliding G	lass Rear Doors (Pair)		
Stainless Steel She	lving 21"		
Reflective Glass En	ds (Pair)		
Joining Kit for Conti	nuous Line-Ups		
Available	with Dividers Only (N/A with Ca	asters)	
Front Glass Lock Se	et		
Rear Wrap Board (N	V/A Countertop Display Cases)		
Glass Shelving			
Humidity Package			



Model ITH4834-B18 Shown with optional glass shelves



**Model ITH4826 -** Counter not included. Shown with optional glass shelves





The Signature of Quality



Model CGR5048



Model CGD7748



Model CG5048HD



Model CGR7748CD

# **CURVED GLASS SERIES**

# **Bakery Display Cases**

MODEL	(L X D X H)	ELECTRICAL	SHIP WEIGHT
	, ,	ELECTRICAL	SHIF WEIGHT
REFRIGERATE	D SERVICE 🛞		
CGR3642	36" x 35.31" x 42"	120/60/1	470
CGR3648	36" x 35.31" x 48"	120/60/1	510
CGR5042	50" x 35.31" x 42"	120/60/1	615
CGR5048	50" x 35.31" x 48"	120/60/1	721
CGR5942	59" x 35.31" x 42"	120/60/1	735
CGR5948	59" x 35.31" x 48"	120/60/1	821
CGR7742	77" x 35.31" x 42"	120/60/1	890
CGR7748	77" x 35.31" x 48"	120/60/1	930
DRY SERVICE	DRY		
CGD3642	36" x 35.31" x 42"	120/60/1	385
CGD3648	36" x 35.31" x 48"	120/60/1	430
CGD5042	50" x 35.31" x 42"	120/60/1	671
CGD5048	50" x 35.31" x 48"	120/60/1	625
CGD5942	59" x 35.31" x 42"	120/60/1	505
CGD5948	59" x 35.31" x 48"	120/60/1	535
CGD7742	77" x 35.31" x 42"	120/60/1	685
CGD7748	77" x 35.31" x 48"	120/60/1	715
DUAL SERVICE	VERTICAL (Left Half Refrigerate	d, Right Half Dry, from Custo	mer Side)   🛞 💷
CGR5042DZ	50" x 35.31" x 42"	120/60/1	615
CGR5048DZ	50" x 35.31" x 48"	120/60/1	690
CGR5942DZ	59" x 35.31" x 42"	120/60/1	735
CGR5948DZ	59" x 35.31" x 48"	120/60/1	783
CGR7742DZ	77" x 35.31" x 42"	120/60/1	890
CGR7748DZ	77" x 35.31" x 48"	120/60/1	960

# **Deli Display Cases**

MODEL	(L X D X H)	ELECTRICAL	SHIP WEIGHT
REFRIGERATE	D SERVICE 🛞		
CGR3648CD	36" x 35.31" x 48"	120/60/1	470
CGR5048CD	50" x 35.31" x 48"	120/60/1	620
CGR5948CD	59" x 35.31" x 48"	120/60/1	650
CGR7748CD	77" x 35.31" x 48"	120/60/1	995
HEATED SERVI	CE 🚺		
CG5048HD	50" x 35.31" x 48"	208-240/60/1 (4 wire)	585
CG5948HD	59" x 35.31" x 48"	208-240/60/1 (4 wire)	660
CG7748HD	77" x 35.31" x 48"	208-240/60/1 (4 wire)	800

Continued on next page >







# **CURVED GLASS SERIES**

Laminate Base
Formica® Standard Offerings (Finishings Ending in -58, -NT and -43)
Wilsonart® Standard Offerings (Finishings Ending in -38 and -60)
Laminated Flush Ends In Lieu of Removable End Panels
Plain Base without Laminate
Rear Base Panel Cover (CGD Models Only)
Stainless Steel in Lieu of Laminate
2 1/2" Casters (Includes Cord and Plug) (Not Available on Heated Deli)
4" Casters (Includes Cord and Plug) (Not Available on Heated Deli)
4" Casters with Skirt (Includes Cord and Plug) (Not Available on Heated Deli)
6" Legs
6" Legs with Skirt
Seismic Legs
Black Interior (N/A on Refrigerated Deli and Heated Deli Models)
Stainless Steel Display Deck
Reflective Glass Rear Doors (Pair)
HDP – Heated Display Package with Humidity for Dry Units
36", 59", 77" Units
Fan Kit (CGD Models Only)
Rear Air Intake and Discharge (N/A on CGD and Heated Deli)
Remote Refrigeration with Indoor Condensing Unit (EEV Included)
Remote Refrigeration with Outdoor Condensing Unit (EEV Included)
Remote Refrigeration without Compressor Supplied (EEV Included)
Black Wire Shelves In Lieu of White
Chrome Wire Shelves In Lieu of White
Deli Step Riser or Pan Holder (Per Section) (N/A Heated Deli)
Glass Shelves In Lieu of Wire (Per Tier) (N/A Heated Deli)
Lighted Mezzanine Shelf for Refrigerated Deli, Additional
Reflective Glass Ends (Pair)
White Interior Ends with Laminated Exterior
Mirrored Interior Ends with Laminated Exterior
Joining Kit for Continuous Display Case Line-ups (N/A with Casters)
Cord and Plug (Not Available on Heated Deli)
Front Package Shelf with LED Light
Front Package Shelf without Light
Locks (Front and Rear Door)
Rear Wrapping Board for Bakery Display Cases
Scale Stand
Top Cutting Board (White)



The Signature of Quality



Model SGD7748 / Model SGR5948



Model SGR5048DZ



# STRAIGHT GLASS SERIES

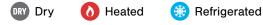
# **Bakery Display Cases**

MODEL	(L X D X H)	ELECTRICAL	SHIP WEIGHT
REFRIGERATE	D SERVICE 🛞		
SGR3642	36" x 35.31" x 42"	120/60/1	470
SGR3648	36" x 35.31" x 48"	120/60/1	510
SGR5042	50" x 35.31" x 42"	120/60/1	615
SGR5048	50" x 35.31" x 48"	120/60/1	603
SGR5942	59" x 35.31" x 42"	120/60/1	806
SGR5948	59" x 35.31" x 48"	120/60/1	765
SGR7742	77" x 35.31" x 42"	120/60/1	890
SGR7748	77" x 35.31" x 48"	120/60/1	930
DRY SERVICE	DRY		
SGD3642	36" x 35.31" x 42"	120/60/1	400
SGD3648	36" x 35.31" x 48"	120/60/1	450
SGD5042	50" x 35.31" x 42"	120/60/1	550
SGD5048	50" x 35.31" x 48"	120/60/1	575
SGD5942	59" x 35.31" x 42"	120/60/1	540
SGD5948	59" x 35.31" x 48"	120/60/1	555
SGD7742	77" x 35.31" x 42"	120/60/1	685
SGD7748	77" x 35.31" x 48"	120/60/1	715
DUAL SERVICE	(Left Half Refrigerated, Right Half Dr	y, from Customer Side) 🛛 🔞	DRY
SGR5042DZ	50" x 35.31" x 42"	120/60/1	688
SGR5048DZ	50" x 35.31" x 48"	120/60/1	730
SGR5942DZ	59" x 35.31" x 42"	120/60/1	735
SGR5948DZ	59" x 35.31" x 48"	120/60/1	765
SGR7742DZ	77" x 35.31" x 42"	120/60/1	890
SGR7748DZ	77" x 35.31" x 48"	120/60/1	930

# **Deli Display Cases**

MODEL	(L X D X H)	ELECTRICAL	SHIP WEIGHT
REFRIGERATE	D SERVICE 🛞		
SGR3648CD	36" x 35.31" x 48"	120/60/1	590
SGR5048CD	50" x 35.31" x 48"	120/60/1	620
SGR5948CD	59" x 35.31" x 48"	120/60/1	650
SGR7748CD	77" x 35.31" x 48"	120/60/1	860
HEATED SERVI	CE 🚺		
SG5048HD	50" x 35.31" x 48"	208-240/60/1 (4 wire)	535
SG5948HD	59" x 35.31" x 48"	208-240/60/1 (4 wire)	660
SG7748HD	77" x 35.31" x 48"	208-240/60/1 (4 wire)	800

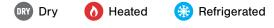
Continued on next page >





# STRAIGHT GLASS SERIES

of holds
Laminate Base
Formica® Standard Offerings (Finishings Ending in -58, -NT and -43)
Wilsonart® Standard Offerings (Finishings Ending in -38 and -60)
Laminated Flush Ends In Lieu of Removable End Panels
Plain Base without Laminate
Rear Base Panel Cover (SGD Models Only)
Stainless Steel in Lieu of Laminate
2 1/2" Casters (Includes Cord and Plug) (Not Available on Heated Deli)
4" Casters (Includes Cord and Plug) (Not Available on Heated Deli)
4" Casters with Skirt (Includes Cord and Plug) (Not Available on Heated Deli)
6" Legs
6" Legs with Skirt
Seismic Legs
Black Interior (N/A on Refrigerated Deli and Heated Deli Models)
Stainless Steel Display Deck
Reflective Glass Rear Doors (Pair)
HDP – Heated Display Package with Humidity for Dry Units
36", 50", 59", 77" Units
Fan Kit (SGD Models Only)
Rear Air Intake and Discharge (N/A on SGD and Heated Deli)
Remote Refrigeration with Indoor Condensing Unit (EEV Included)
Remote Refrigeration with Outdoor Condensing Unit (EEV Included)
Remote Refrigeration without Compressor Supplied (EEV Included)
Black Wire Shelves In Lieu of White
Chrome Wire Shelves In Lieu of White
Deli Step Riser or Pan Holder (Per Section) (N/A Heated Deli)
Glass Shelves In Lieu of Wire (Per Tier) (N/A Heated Deli)
Lighted Mezzanine Shelf for Refrigerated Deli, Additional
Reflective Glass Ends (Pair)
White Interior Ends with Laminated Exterior
Mirrored Interior Ends with Laminated Exterior
Joining Kit for Continuous Display Case Line-ups (N/A with Casters)
Cord and Plug (Not Available on Heated Deli)
Front Package Shelf with LED Light
Front Package Shelf without Light
Locks (Front and Rear Door)
Rear Wrapping Board for Bakery Display Cases
Scale Stand
Top Cutting Board (White)





The Signature of Quality\_



Model VRSS3660C



# **VISION SERIES**

Square (S) or Curved (C) End Profile

MODEL	(L X D X H)	ELECTRICAL	SHIP WEIGHT
<b>REFRIGERATED SELF-S</b>	SERVE 🛞		
VRSS3660S / VRSS3660C	36" x 33" x 60"	120/60/1	490
VRSS4860S / VRSS4860C	47.25" x 33" x 60"	208-240/60/1	580
VRSS6060S / VRSS6060C	59.25" x 33" x 60"	208-240/60/1	710
VRSS7260S / VRSS7260C	71.25" x 33" x 60"	208-240/60/1	800
VRSS3678S / VRSS3678C	36" x 33" x 78"	120/60/1	695
VRSS4878S / VRSS4878C	47.25" x 33" x 78"	208-240/60/1	775
VRSS6078S / VRSS6078C	59.25" x 33" x 78"	208-240/60/1	985
VRSS7278S / VRSS7278C	71.25" x 33" x 78"	208-240/60/1	1040
DRY SELF-SERVE			
VNSS3660S / VNSS3660C	36" x 33" x 60"	120/60/1	445
VNSS4860S / VNSS4860C	47.25" x 33" x 60"	120/60/1	535
VNSS6060S / VNSS6060C	59.25" x 33" x 60"	120/60/1	665
VNSS7260S/ VNSS7260C	71.25" x 33" x 60"	120/60/1	755
VNSS3678S / VNSS3678C	36" x 33" x 78"	120/60/1	655
VNSS4878S / VNSS4878C	47.25" x 33" x 78"	120/60/1	735
VNSS6078S / VNSS6078C	59.25" x 33" x 78"	120/60/1	940
VNSS7278S / VNSS7278C	71.25" x 33" x 78"	120/60/1	995
OPTIONS			
Graphics Package			
Laminate Base			
Formica® Standard	Offerings (Finishings Ending	g in -58, -NT and -43)	
Wilsonart® Standard	l Offerings (Finishings Endi	ng in -38 and -60)	
Stainless Steel Exterior Finish			
4" Casters			
4" Casters with Skirt			
6" Legs			
6" Legs with Skirt			
Recessed Casters			
Seismic Legs, 6"			
Slanted Milk Crate Deck			
Stainless Steel Interior (Includi	ng Shelving)		
White Interior (Including Shelvi	ng)		
Clear Sliding Rear Doors (Solid			
Reflective Sliding Rear Doors (	Solid Hinged on 36" Display	/ Cases)	
Condensate Evaporator Assem	bly (Field Install)		

Continued on next page >





# **VISION SERIES**

Remote Refrigeration With Indoor Condensing Unit (EEV and Condensate Pump Included)
Remote Refrigeration With Outdoor Condensing Unit (EEV and Condensate Pump Included)
Remote Refrigeration Without Compressor (EEV and Condensate Pump Included)
Additional Lighted (LED) Shelf
Additional Painted Shelf (Per Tier, No Light)
Additional Stainless Steel Shelf (Per Tier, No Light)
Stainless Steel Shelving (In Lieu of Black) per Shelf
Glass Shelving (In Lieu of Black) per Shelf
LED Lights Below Shelves
Reflective End Glass - Curved (Pair)
Reflective End Glass - Square (Pair)
Solid End Panels (Mirrored) (Pair)
Joining Kit, Heated to Refrigerated (Solid with Mirrored Panel)
Joining Kit for Continuous Line-Ups (N/A with Casters)
Joining Kit for Continuous Line-Ups (N/A with Casters) with Glass Divider
Joining Kit for Continuous Line-Ups (N/A with Casters) with Solid Divider
Front Cart Bumper
Front Wire Basket (Dry Goods Only)
Peg Hooks (Per Tier)
Removable Security Cover (Black Polycarbonate)
Roll-Down Security Cover (Square End Profile) (Black)
Roll-Down Security Cover (Square End Profile) (White)
Roll-Down Security Cover (Square End Profile) (Gray)
Self-Cleaning Condenser



Model VRSS4878S Shown with graphic wrap







The Signature of Quality\_



Model VHSS3678S



Model VHSS3678C Shown with graphic wrap

### **VISION SERIES**

Square (S) or Curved (C) End Profile

MODEL	(L X D X H)	ELECTRICAL	SHIP WEIGHT
HEATED SELF-SERVE	0		
VHSS2460S / VHSS2460C	24" x 33" x 60"	208-240/60/1	310
VHSS3660S / VHSS3660C	36" x 33" x 60"	208-240/60/1	355
VHSS4860S / VHSS4860C	47.25" x 33" x 60"	208-240/60/1	490
VHSS2478S / VHSS2478C	24" x 33" x 78"	208-240/60/1	510
VHSS3678S / VHSS3678C	36" x 33" x 78"	208-240/60/1	555
VHSS4878S / VHSS4878C	47.25" x 33" x 78"	208-240/60/1	580
OPTIONS			
Graphics Package			
Laminate Base			
Formica® Standard	I Offerings (Finishings End	ing in -58, -NT and -43)	
Wilsonart® Standa	rd Offerings (Finishings En	ding in -38 and -60)	
Stainless Steel Exterior Finish	l		
4" Casters			
4" Casters with Skirt			
6" Legs			
6" Legs with Skirt			
Recessed Casters			
Seismic Legs, 6"			
Clear Sliding Rear Doors (Sol	id Hinged on 36" Display (	Cases)	
Reflective Sliding Rear Doors	(Solid Hinged on 36" Disp	lay Cases)	
LED Lights Below Shelves			
Reflective End Glass - Curved	(Pair)		
Reflective End Glass - Square	e (Pair)		
Solid End Panels (Mirrored) (	Pair)		
Joining Kit, Heated to Refrige	rated (Solid with Mirrored F	Panel)	
Joining Kit for Continuous Lin	e-Ups (N/A with Casters)		
Joining Kit for Continuous Lin	e-Ups (N/A with Casters) v	vith Glass Divider	
Joining Kit for Continuous Lin	e-Ups (N/A with Casters) v	vith Solid Divider	
Front Cart Bumper			
Front Wire Basket (Dry Goods	s Only)		





SLIDE-IN Square (S) or Curved (C) End Profile

SLIDE-IN Square (S) or Curved (C) En	d Profile		
MODEL	(L X D X H)	ELECTRICAL	SHIP WEIGHT
REFRIGERATED SELF-SERVE	*		
VRSS3660S-SLD / VRSS3660C-SLD	36" x 33" x 71.6"	120/60/1	535
VRSS4860S-SLD / VRSS4860C-SLD	47.25" x 33" x 71.6"	208-240/60/1	620
VRSS6060S-SLD / VRSS6060C-SLD	59.25" x 33" x 71.6"	208-240/60/1	755
VRSS7260S-SLD / VRSS7260C-SLD	71.25" x 33" x 71.6"	208-240/60/1	845
DRY SELF-SERVE			
VNSS3660C-SLD / VNSS3660S-SLD	36" x 33" x 60"	120/60/1	445
VNSS4860C-SLD / VNSS4860S-SLD	47.25" x 33" x 60"	120/60/1	535
VNSS6060C-SLD / VNSS6060S-SLD	59.25" x 33" x 60"	120/60/1	665
VNSS7260C-SLD / VNSS7260S-SLD	71.25" x 33" x 60"	120/60/1	755
HEATED SELF-SERVE	0		
VHSS2460C-SLD / VHSS2460S-SLD	24" x 33" x 60"	208-240/60/1	310
VHSS3660C-SLD / VHSS3660S-SLD	36" x 33" x 60"	208-240/60/1	355
VHSS4860C-SLD / VHSS4860S-SLD	47.25" x 33" x 60"	208-240/60/1	490
OPTIONS			
Graphics Package			
Laminate Base			
Formica® Standard Offerings	(Finishings Ending in -58	, -NT and -43)	
Wilsonart® Standard Offerings	s (Finishings Ending in -3	8 and -60)	
Stainless Steel Exterior Finish			
Stainless Steel Interior (Including Shelvin	ig)		
Slanted Milk Crate Deck			
Clear Sliding Rear Doors (Solid Hinged o			
Reflective Sliding Rear Doors (Solid Hing	ed on 36" Display Cases	;)	
Self-Cleaning Condenser			
Additional Lighted (LED) Shelf			
Additional Shelf (Per Tier, No Light)			
Additional Stainless Steel Shelf (Per Tier,	, No Light)		
LED Lights Below Shelves			
Stainless Steel Shelving (In Lieu of Black	() per Shelf		
White Interior (Including Shelving)			
Glass Shelving (In Lieu of Black) per She	elf		
Reflective End Glass (Pair)			
Solid End Panels (Mirrored) (Pair)			
Peg Hooks (Per Tier)			
Roll-Down Security Cover (Square End P			
Roll-Down Security Cover (Square End P			
Roll-Down Security Cover (Square End P	, , ,		
Removable Security Cover – Black Polyc	arbonate		



Model VRSS4860C-SLD Counter not included



Model VHSS4860S-SLD Counter not included





Model VFSS4878S (Heated Mode)

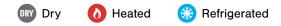


Model VFSS4878S (Refrigerated Mode)

# NEW VISION FLEX

# VISION SERIES FLEX Square End Profile

MODEL	(L X D X H)	ELECTRICAL	SHIP WEIGHT
DRY, HEATED, R	EFRIGERATED SELF-S	ERVE 💿 🚺 🛞	
VFSS3660S	36" x 33" x 60"	208-240/60/1	500
VFSS4860S	48" x 33" x 60"	208-240/60/1	590
VFSS3678S	36" x 33" x 78"	208-240/60/1	525
VFSS4878S	48" x 33" x 78"	208-240/60/1	615
OPTIONS			
3500K LED Lights Be	low Shelves		
Self-Cleaning Conder	nser		
Stainless Steel Exteri	or Finish		
Premium Exterior Lan	ninate		
Graphics Package			
Solid End Panels (Min	rrored Interior)		
Reflective End Glass			
Solid, Sliding Rear Do	oors (Solid Swinging Doors on	36" Cases)	
6" Legs (152mm)			
Seismic Legs			
Skirt w/ 4" Casters of	r Legs		
2 1/2" (63.5mm) Rec	essed Casters (Self-Contained	d Models Only)	
4" (101.6mm) Casters	(Self-Contained Models Only	)	
Front Wire Display Ba	isket		
Front Cart Bumper			
Roll-Down Locking Se	ecurity Cover (Black, White, or	Gray)	
Black Polycarbonate	Removable Locking Security (	Cover	





### **VISION SERIES**

# **VISION SERIES REFRIGERATED SLIM-LINE**

MODEL	(L X D X H)	ELECTRICAL	SHIP WEIGHT
REFRIGERATED	SELF-SERVE 🋞		
VRSL3660S	36" x 24" x 60"	120/60/1	500
VRSL4860S	48" x 24" x 60"	208-240/60/1	590
VRSL6060S	60" x 24" x 60"	208-240/60/1	750
VRSL7260S	72" x 24" x 60"	208-240/60/1	810
VRSL3678S	36" x 24" x 78"	120/60/1	525
VRSL4878S	48" x 24" x 78"	208-240/60/1	615
VRSL6078S	60" x 24" x 78"	208-240/60/1	775
VRSL7278S	72" x 24" x 78"	208-240/60/1	835
OPTIONS			
White Interior (Includ	ing Shelves)		
Stainless Steel Interio	or (Including Shelves)		
Stainless Steel or Gla	ass Shelves in Lieu of Black		
3500K LED Lights Be	elow Shelves		
Additional Lighted 35	00K LED Shelf		
Self-Cleaning Conde	nser		
Stainless Steel Exteri	ior Finish		
Premium Exterior Lar	ninate		





#### Model VRSL7260S

2 1/2" (63.5mm) Recessed or 4" (101.6mm) Casters (Self-Contained Models Only) (Weight Limits May Apply)

Skirt w/ 4" Casters or Legs

**Graphics Package** 

**Reflective End Glass** 

6" Legs (152mm) Seismic Legs

Solid End Panels (Mirrored Interior)

Joining Kit for Continuous Line-Ups (Not Available with Casters)

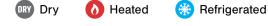
Clear or Reflective Glass, Sliding Rear Doors (Solid Hinged on 36" Cases)

Front Wire Display Basket

Front Cart Bumper

Roll-Down Locking Security Cover (Black, White, or Gray)

Black Polycarbonate Removable Locking Security Cover







Model VRSL3683S-MLK

# VISION SERIES

# **VISION SERIES REFRIGERATED MILK**

MODEL	(L X D X H)	ELECTRICAL	SHIP WEIGHT
REFRIGERATED	SELF-SERVE 🛞		
VRSL3683S-MLK	36" x 24" x 82.75"	120/60/1	500
OPTIONS			
Black Interior (Includin	ng Shelves)		
Stainless Steel Interio	r (Including Shelves)		
Stainless Steel Or Glas	ss Shelves in Lieu of White		
3500K LED Lights Bel	ow Shelves		
Additional Lighted 350	00K LED Shelf		
Self-Cleaning Conden	ser		
Stainless Steel Exterio	or Finish		
Premium Exterior Lam	inate		
Graphics Package			
Solid End Panels (Min	rored Interior)		
Reflective End Glass			
Clear or Reflective Gla	ass, Sliding Rear Doors (Solid	Hinged on 36" Cases)	
6" Legs (152mm)			
Seismic Legs			
Skirt w/ 4" Casters Or	Legs		
2 1/2" (63.5mm) Rece Limits May Apply)	essed or 4" (101.6mm) Casters	(Self-Contained Models	Only) (Weight
Joining Kit for Continu	ious Line-Ups (Not Available w	ith Casters)	
Front Wire Display Bas	sket		
Front Cart Bumper			
Roll-Down Locking Se	curity Cover (Black, White, or (	Gray)	
Black Polycarbonate	Removable Locking Security Co	over	

Black Polycarbonate Removable Locking Security Cover



# SPECIALTY DISPLAY CASES

MODEL	(L X D X H)	ELECTRICAL	SHIP WEIGHT
REFRIGERATE	D SELF-SERVE 🛞		
LMDM4878SC	49.7" x 40.2" x 78"	208-240/60/1	1150
OPTIONS			
Graphic Wrap			
Laminate Base			
Formica	Standard Offerings (Finishings	Ending in -58, -NT and -43	3)
Wilsonart	® Standard Offerings (Finishing	s Ending in -38 and -60)	
Stainless Steel In L	ieu of Laminate		
6" legs (Comes Sta	ndard with Recessed Casters)		
Seismic Legs			
Black Interior (Inclu	ding Shelving)		
Stainless Steel Inter	rior (Including Shelving)		
Sliding Rear Access	s Doors (Clear) (Includes Door L	ock)	
Sliding Rear Access	s Doors (Reflective) (Includes Do	oor Lock)	
17" additional shelf	with LED Light (Single Layer of	Milk Crates) Stainless Ste	el
17" additional shelf	with LED Light (Single Layer of	Milk Crates) Black	
17" additional shelf	with LED Light (Single Layer of	Milk Crates) White	
Reflective End Glas	s (Pair)		
Rear Door Locks (S	standard with Security covers)		
Removable Security	/ Cover (Black Polycarbonate)		
Roll-Down Security	Cover (Black)		
Roll-Down Security	Cover (White)		

#### **SPECIALTY DISPLAY CASES** HIGH-PROFILE MULTI-DECK (Remote Only) MODEL (L X D X H) ELECTRICAL SHIP WEIGHT REFRIGERATED SELF-SERVE 🛞 LMD4878R 49.8" x 38" x 78" 120/60/1 1,011 LMD7278R 73.8" x 38" x 78" 120/60/1 1,275 LMD9678R 97.8" x 38" x 78" 120/60/1 1,538 **OPTIONS** Laminate Base Formica® Standard Offerings (Finishings Ending in -58, -NT and -43) Wilsonart® Standard Offerings (Finishings Ending in -38 and -60) Stainless Steel Exterior Finish In Lieu of Laminate Black Interior (Includes Shelving) Stainless Steel Interior (Includes Shelving) Condensate Pump Indoor Remote Condensing Unit **Outdoor Remote Condensing Unit** Top Mount Condensing Unit (Includes Condensate Pump) (Contact Factory for Electrical Requirements) Stainless Shelves In Lieu of White (Per Tier) Reflective Glass Ends (Pair) Joining Kit for Continuous Line-Ups (N/A with Casters) Deli Meat Pegs Removable Security Cover (Black Polycarbonate) Top Mount Shroud (For Top Condensing Unit Option) (Black) Top Mount Shroud (For Top Condensing Unit Option) (Stainless Steel)





#### Model LMDM4878SC



#### Model LMDM4878SC Shown with graphic wrap











Model LPRSS4

# SPECIALTY DISPLAY CASES

# **LOW PROFILE**

			SHIP WEIGH
MODEL		ELECTRICAL	
REFRIGERATED			
LPRSS3	36" x 34" x 46"	120/60/1	470
LPRSS4	48" x 34" x 46"	120/60/1	550
LPRSS5	60" x 34" x 46"	208-240/60/1	625
LPRSS6	72" x 34" x 46"	208-240/60/1	715
OPTIONS			
Laminate Base			
Formica®	Standard Offerings (Finishings	s Ending in -58, -NT and -4	3)
Wilsonart	B Standard Offerings (Finishing	gs Ending in -38 and -60)	
Stainless Steel Base	In Lieu of Laminate		
2 1/2" Casters (Inclu	udes Cord and Plug)		
4" Casters (Includes	Cord and Plug)		
6" Legs			
6" Legs with Skirt			
Recessed Casters (I	ncludes Cord and Plug)		
Seismic Legs			
Stainless Steel Inter	ior (Includes Shelves)		
Rear Access Solid S	liding Doors		
Condensate Evapora	ator Assembly – Required if No	Drain Available	
(LPRSS5, LPRSS6, Circuit Required)"	and Remote Display Cases onl	y) (Field Install Kit, Dedicat	ed 120V / 15A
Condensate Pump (	Standard on LPRSS5 and LPR	SS6 and Remote Display C	ases)
Front Condensing U	nit Air Discharge		
Rear Air Intake and	Discharge		
Remote Refrigeration	n with Indoor Condensing Unit	(EEV Included)	
Remote Refrigeration	n with Outdoor Condensing Un	it (EEV Included)	
Remote Refrigeration	n without Compressor Supplied	d (EEV Included)	
Glass Shelves - In Li	ieu of Black (Per Tier)		
Stainless Shelves - I	n Lieu of Black (Per Tier)		
Two -Tier Stainless S	Steel Display Step In Lieu of St	nelving	
Pair of Flush End Pa	nels for Counter Installations (	Includes Mirrored Interior)	
Reflective End Glass	s (Pair)		
Joining Kit for Conti	nuous Line-ups (N/A with Cast	ers)	
Removable Security	Cover (Black Polycarbonate)		
Sound Deadening K	it		





# SPECIALTY DISPLAY CASES

# ISLAND

ISLAND			
MODEL	(L X D X H)	ELECTRICAL	SHIP WEIGHT
REFRIGERATED	) SELF-SERVE 🛞		
IMSS60SC-2	60" x 40" x 55"	208-240/60/1	860
IMSS60SC-3	60" x 40" x 60"	208-240/60/1	864
IMSS84SC-2	84" x 40" x 55"	208-240/60/1	1,000
IMSS84SC-3	84" x 40" x 60"	208-240/60/1	1,112
IMSS120SC-2	120.5" x 40.5" x 57"	208-240/60/1	1,375
IMSS120SC-3	120.5" x 40.5" x 62"	208-240/60/1	1,569
OPTIONS			
Laminate Base			
Formica®	Standard Offerings (Finishings	Ending in -58, -NT and -4	3)
Wilsonart	B Standard Offerings (Finishings	Ending in -38 and -60)	
Graphic Wrap Band			
Graphic Wrap Band/	'Base		
Graphic Wrap Band/	Base/Canopy		
Special Base Color -	- Powder Coat Finish (Contact Fa	actory)	
Stainless Steel Band	1		
Stainless Steel Base	,		
Stainless Steel Cano	ру		
Stainless Steel Towe	er and Stainless Steel Shelves		
Top Chase Kit (Black	< 4" x 4" x 10' Long)		
Top Chase Kit (White	e 4" x 4" x 10' Long)		
Top Chase Kit (Stain	lless Steel 4" x 4" x 10' Long)		
Top-Mounted Conde	nsate Pump Drain Line Exit		
Top-Mounted Electric	cal Exit (For Hard-Wire)		
Top-Mounted Refrige	eration Exit (Remote Only)		
Seismic Legs			
Recessed Casters (I	ncludes Cord and Plug)		
4" Casters (Includes	Cord and Plug)		
6" Legs			
Condenser Air Filter			
Condensate Drain M	lanifold (In Lieu of Condensate F	Pump or Pan)	
High Capacity Cond Required	ensate Evaporator Assembly (Fig	eld Install) (Separate 208	/240V, 20A Circuit
Model IMSS60SC-2, Condensate Pump	, IMSS84SC-2, IMSS120SC-2 ar	nd Remote Models come	standard with
Remote Refrigeration	n with Indoor Condensing Unit (E	EV Included)	
Remote Refrigeration	n with Outdoor Condensing Unit	(EEV Included)	
Remote Refrigeration	n without Compressor Supplied	(EEV Included)	
Cord and Plug			
Cart Bumper (Black)			
Brigg Tag Molding			

Price Tag Molding

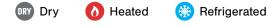


Model IMSS60SC-2



Model IMSS84SC-2





All specifications subject to change without notice.



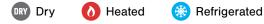


Model ECSS40SC

# SPECIALTY DISPLAY CASES

### **END CAP**

MODEL	(L X D X H)	ELECTRICAL	SHIP WEIGH
REFRIGERATED	SELF-SERVE 🛞		
ECSS40SC	40" x 40" x 60"	208-240/60/1	743
ECSS60SC	60" x 40" x 60"	208-240/60/1	937
OPTIONS			
Laminate Base			
Formica® S	tandard Offerings (Finishing:	s Ending in -58, -NT and -43	3)
Wilsonart®	Standard Offerings (Finishing	gs Ending in -38 and -60)	
Graphic Wrap Band			
Graphic Wrap Band/Ba	ase		
Graphic Wrap Band/Ba	ase/Canopy		
Special Base Color - P	owder Coat Finish (Contact	Factory)	
Stainless Steel Band			
Stainless Steel Base			
Stainless Steel Canopy	/		
Stainless Steel Tower	and Stainless Steel Shelves		
Top Chase Kit (Black 4	4" x 4" x 10' Long)		
Top Chase Kit (White 4	4" x 4" x 10' Long)		
Top Chase Kit (Stainle	ss Steel 4" x 4" x 10' Long)		
Top-Mounted Condens	ate Pump Drain Line Exit		
Top-Mounted Electrica	I Exit (For Hard-Wire)		
Top-Mounted Refrigera	tion Exit (Remote Only)		
Seismic Legs			
Recessed Casters (Inc	ludes Cord and Plug)		
4" Casters (Includes C	ord and Plug)		
6" Legs			
Condenser Air Filter			
Condensate Drain Mar	ifold (In Lieu of Condensate	Pump or Pan)	
Condensate Evaporato Required)	r Assembly – High Capacity	(ECSS60 only) (240V / 20.	A Circuit
Condensate Evaporato 120V / 15A Circuit Red	r Assembly – Required if No quired)	Drain Available (Field Insta	II Kit, Dedicated
ECSS40SC, ECSS60S Required)	C and Remote Models Com	e Standard with Condensat	e Pump (Drain
	vith Indoor Condensing Unit	(EEV Included)	
-	vith Outdoor Condensing Un		
	vithout Compressor Supplied	· · · ·	
Cord and Plug			
Cart Bumper (Black)			
Price Tag Molding			





# SPECIALTY DISPLAY CASES

# **HYBRID**

MODEL	(L X D X H)	ELECTRICAL	SHIP WEIGHT
REFRIGERATED S	SERVICE OVER REFRIG	ERATED SELF-SERVE	**
CRR3628/RSS3SC	36.25" x 43.25" x 72.5"	120/60/1	847
CRR4828/RSS4SC	48" x 43.25" x 72.5"	120/60/1	1,010
DRY SERVICE OV	ER REFRIGERATED SE	LF-SERVE 💵 🛞	
CD3628/RSS3SC	36.25" x 39" x 69.75"	120/60/1	847
CD4828/RSS4SC	48" x 39" x 69.75"	120/60/1	1,010
DRY SELF-SERVE	OVER REFRIGERATED	) SELF-SERVE 🔤 🛞	
CD3628SS/RSS3SC	36.25" x 39" x 69.75"	120/60/1	764
CD4828SS/RSS4SC	48" x 39" x 69.75"	120/60/1	900
HEATED SERVICE	E OVER REFRIGERATED	) SELF-SERVE 🚺 🍪	
CH3628/RSS3SC	36.25" x 39" x 69.75"	120/60/1	790
CH4828/RSS4SC	48" x 39" x 69.75"	120/60/1	939
HEATED SELF-SE	RVE OVER REFRIGER	ATED SELF-SERVE 🚺	*
CH3628SS/RSS3SC	36.25" x 39" x 69.75"	120/60/1	790
CH4828SS/RSS4SC	48" x 39" x 69.75"	120/60/1	935
<b>OPTIONS</b> Top Disp	lay Case		
Glass Shelves (N/A He	eated Display Cases)		
Reflective Ends (Pair)			
Reflective Rear Doors	(Pair)		
<b>OPTIONS</b> Bottom I	Display Case		
Laminate Base			
Formica® St	tandard Offerings (Finishings I	Ending in -58, -NT and -43)	
Wilsonart® \$	Standard Offerings (Finishings	Ending in -38 and -60)	
Stainless Steel Base in	Lieu of Laminate		
Stainless Steel Trim - In	n Lieu of Black		
2 1/2" Casters			
4" Casters			
6" Legs			
Seismic Legs			
Rear Door Lock			
	rs, (N/A CRR Top Display)		
Stainless Steel Step Ri			
Reflective End Glass (F			
Energy Saving Night C			
Removable Security Co	over (Black Polycarbonate)		

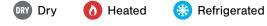


Model CRR3628/RSS3SC



#### Model CD3628SS/RSS3SC





All specifications subject to change without notice.



The Signature of Quality



Model SSRC5052



Model SSRC5952

### SPECIALTY DISPLAY CASES

# CONVERTIBLE SERVICE OVER REFRIGERATED SELF-SERVE (8)

MODEL	(L X D X H)	ELECTRICAL	SHIP WEIGHT
SSRC2452	24" x 34" x 52"	120/60/1	480
SSRC3652	36" x 34" x 52"	120/60/1	631
SSRC5052	50" x 34" x 52"	208-240/60/1	782
SSRC5952	59" x 34" x 52"	208-240/60/1	836
SSRC7752	77" x 34" x 52"	208-240/60/1	1,018
<b>OPTIONS</b> Top Dis	splay Case		
Glass Shelves (One	Tier)		
Reflective Rear Door	s		
<b>OPTIONS</b> Bottom	n Display Case		
Laminate Base			
Formica®	Standard Offerings (Finishings	Ending in -58, -NT and -4	3)
Wilsonart®	Standard Offerings (Finishing	gs Ending in -38 and -60)	
Stainless Steel Base	In Lieu of Laminate		
Recessed Casters (I	ncludes Cord and Plug)		
4" Casters (Includes	Cord and Plug)		
4" Casters with Skirt	(Includes Cord and Plug)		
6" Legs			
6" Legs with Skirt			
Seismic Legs			
Stainless Steel Interi	or Includes Steps		
Solid Rear Sliding A	ccess Doors		
Condensate Evapora 120V / 15A Circuit R	tor Assembly – Required If No equired)	Drain Available (Field Insta	all Kit, Dedicated
Condensate Pump (I	n Lieu of Pan) (Standard on Re	emote Display Cases)	
Remote Refrigeration	with Indoor Condensing Unit	(EEV Included)	
Remote Refrigeration	with Outdoor Condensing Un	it (EEV Included)	
Remote Refrigeration	without Compressor Supplied	I (EEV Included)	
Black Wire Shelf (or	Glass) with Light In Lieu of Dis	play Steps	
Reflective End Glass	(Top and Bottom Sections) (P	air)	
Cord and Plug			
Energy Saving Night	Curtain		
Front Wire Basket for	r Dry Goods		
Rear Wrapping Boar	d		
Removable Security	Cover (Black Polycarbonate)		





# SPECIALTY DISPLAY CASES

# PREPARED FOODS REFRIGERATED SELF-SERVE

MODEL	(L X D X H)	ELECTRICAL	SHIP WEIGHT
SSRPF3652	36" x 34" x 52"	120/60/1	590
SSRPF5052	50" x 34" x 52"	208-240/60/1	765
SSRPF5952	59" x 34" x 52"	208-240/60/1	845
SSRPF7752	77" x 34" x 52"	208-240/60/1	1,010
OPTIONS			
Laminate Base			
Formica®	Standard Offerings (Finishings	Ending in -58, -NT and -4	3)
Wilsonart®	Standard Offerings (Finishing	s Ending in -38 and -60)	
Stainless Steel Base	In Lieu of Laminate		
Stainless Steel Top I	n Lieu of Black Top		
Recessed Casters (I	ncludes Cord and Plug)		
4" Casters (Includes	Cord and Plug)		
4" Casters with Skirt	(Includes Cord and Plug)		
6" Legs			
6" Legs with Skirt			
Seismic Legs			
Stainless Steel Interi	or (Includes Shelves)		
White Interior (Includ	les Shelves)		
Solid Rear Sliding A	ccess Doors		
•	tor Assembly – Required If No	Drain Available (Field Insta	all Kit, Dedicated
	equired) (Remote Only)		
	n Lieu of Pan) (remote standar	• •	
	with Indoor Condensing Unit (	, , , , , , , , , , , , , , , , , , ,	
	with Outdoor Condensing Uni	, ,	
	without Compressor Supplied	, ,	
	ight In Lieu of Solid Shelves (P	,	
	ves (In Lieu of Black Shelves) (	Per Tier)	
Reflective End Glass	· · ·		
Joining Kit for Contir	nuous Line-ups (N/A with Caste	ers)	
Cord and Plug			
Energy Saving Night			
Front Wire Basket for			
	xtension (Adds 4" to Rear of Di	splay Case) (Rear Doors N	I/A)
Removable Security	Cover (Black Polycarbonate)		



Model SSRPF5952





The Signature of Quality

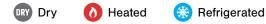


Model SSRVS5942

### SPECIALTY DISPLAY CASES

# VERSATILE SERVICE TOP OVER REFRIGERATED SELF-SERVE

MODEL	(L X D X H)	ELECTRICAL	SHIP WEIGHT
SSRVS3642	36" x 34" x 42"	120/60/1	590
SSRVS5042	50" x 34" x 42"	208-240/60/1	735
SSRVS5942	59" x 34" x 42"	208-240/60/1	845
SSRVS7742	77" x 34" x 42"	208-240/60/1	975
OPTIONS			
Laminate Base			
Formica®	Standard Offerings (Finishings	Ending in -58, -NT and -4	3)
Wilsonart	B Standard Offerings (Finishing	s Ending in -38 and -60)"	
Stainless Steel Base	In Lieu of Laminate		
Recessed Casters (I	ncludes Cord and Plug)		
4" Casters (Includes	Cord and Plug)		
4" Casters with Skir	(Includes Cord and Plug)		
6" Legs			
6" Legs with Skirt			
Seismic Legs			
Stainless Steel Inter	or (Includes Shelves)		
White Interior (Inclue	les Shelves)		
Solid Rear Sliding A	ccess Doors		
	ator Assembly – Required If No Required) (Remote Only)	Drain Available (Field Inst	all Kit, Dedicated
Condensate Pump (I	n Lieu of Pan) (Remote Standa	rd with Condensate Pump	)
Remote Refrigeration Condensate Pump	n with Indoor Condensing Unit (	EEV Included) Standard v	vith
Remote Refrigeration Standard with Conde	n with Outdoor Condensing Uni ensate Pump	t (EEV Included) Remote I	Display Case
Remote Refrigeration Condensate Pump	n without Compressor Supplied	(EEV Included) Standard	with
Glass Shelves with L	ight In Lieu of Solid Shelves (P	er Tier)	
Reflective End Glass	(Pair)		
Joining Kit for Conti	nuous Line-ups (N/A with Caste	ers)	
Cord and Plug			
Energy Saving Night	Curtain		
Front Wire Basket fo	r Dry Goods		





# SPECIALTY DISPLAY CASES

# SANDWICH OR SALAD PREP OVER REFRIGERATED SELF-SERVE

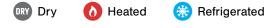
MODEL	(L X D X H)	ELECTRICAL	SHIP WEIGHT
SSRSP5052	50" x 34" x 52"	208-240/60/1	710
SSRSP5952	59" x 34" x 52"	208-240/60/1	735
SSRSP7752	77" x 34" x 52"	208-240/60/1	940
OPTIONS	11 X 04 X 02	200 240,007	040
Laminate Base			
Formica®	Standard Offerings (Finishings	Ending in -58, -NT and -4	3)
Wilsonart®	Standard Offerings (Finishing	s Ending in -38 and -60)	
Stainless Steel Base	In Lieu of Laminate		
Recessed Casters (In	ncludes Cord and Plug)		
4" Casters (Includes	Cord and Plug)		
4" Casters with Skirt	(Includes Cord and Plug)		
6" Legs			
6" Legs with Skirt			
Seismic Legs			
Stainless Steel Interi	or (Includes Shelves)		
White Interior (Includ	es Shelves)		
Solid Rear Sliding Ad	ccess Doors for Bottom Section	า	
•	tor Assembly – Required If No equired) (Remote Only)"	Drain Available (Field Insta	all Kit, Dedicated
Condensate Pump (I	n Lieu of Pan) (remote standar	d with Condensate Pump)	
Rear Refrigeration St Tier Display Riser Op	torage (Includes Rear Sliding E otion)	oor and Storage Enclosur	e) (N/A with Two-
Remote Refrigeration Condensate Pump	with Indoor Condensing Unit	EEV Included) Standard w	vith
Remote Refrigeration Condensate Pump	with Outdoor Condensing Uni	t (EEV Included) Standard	with
Remote Refrigeration Condensate Pump	without Compressor Supplied	(EEV Included) Standard	with
Glass Shelves with L	ight In Lieu of Solid Shelves (F	er Tier)	
Two-Tier Black Step	Riser In Lieu of Shelf		
Two-Tier Stainless St	ep Riser In Lieu of Shelf		
Reflective End Glass	(Top and Bottom Sections) (Pa	air)	
Joining Kit for Contin	uous Line-ups (N/A with Caste	ers)	
Cord and Plug			
Front Wire Basket for	r Dry Goods		
Security Night Cover	(Black Polycarbonate)		
Sound Deadening Ki	t		



Model SSRSP5952



Model SSRSP5952







Model CRB4828SS



### Model CD4828SS



Model CH3628SS Counter not included

# SPECIALTY DISPLAY CASES

### COUNTERTOP

COUNTER			
MODEL	(L X D X H)	ELECTRICAL	SHIP WEIGHT
REFRIGERATED	SERVICE - REAR MOU	NT 🛞	
CRR3628	36" x 29.7" x 28"	120/60/1	390
CRR4828	48" x 29.7" x 28"	120/60/1	450
REFRIGERATED	SELF-SERVE - REAR N	IOUNT 🛞	
CRR3628SS	36" x 29.7" x 28"	120/60/1	400
CRR4828SS	48" x 29.7" x 28"	120/60/1	460
REFRIGERATED	SERVICE - BOTTOM M	OUNT 🛞	
CRB3628	36" x 29.7" x 28"	120/60/1	390
CRB4828	48" x 29.7" x 28"	120/60/1	450
REFRIGERATED	SELF-SERVE - BOTTOM	I MOUNT 🛞	
CRB3628SS	36" x 29.7" x 28"	120/60/1	497
CRB4828SS	48" x 29.7" x 28"	120/60/1	460
DRY SERVICE	DRY		
CD3628	36" x 29.7" x 28"	120/60/1	275
CD4828	48" x 29.7" x 28"	120/60/1	350
DRY - SELF-SE			
CD3628SS	36" x 29.7" x 28"	120/60/1	275
CD4828SS	48" x 29.7" x 28"	120/60/1	350
HEATED SERVIC	CE 🚺		
CH2428	24" x 29.7" x 28"	120/60/1	290
CH3628	36" x 29.7" x 28"	120/60/1	333
CH4828	48" x 29.7" x 28"	120/60/1	375
HEATED - SELF	-SERVE 🚺		
CH2428SSD	24" x 29.7" x 28"	120/60/1	290
CH3628SSD	36" x 29.7" x 28"	120/60/1	333
CH4828SSD	48" x 29.7" x 28"	120/60/1	375
OPTIONS			
Glass Shelves (Set)	- Not Available on Heated Disp	lay Case	
Solid Insulated End F	Panel (For Heated Display Case	Lineup with Refrigerated	/ Ambient
Display Case)			
Reflective Ends (Pair	,		
Reflective Rear Door			
	without Compressor Supplied		
	with Outdoor Condensing Unit		
	with Indoor Condensing Unit (		
	(On Heated Display Cases Only	y)	
Joining Kit for Contin	•	Pofrigorated Display Coop	
	Board 36" dry only to match R Board 48" dry only to match R		
	Board to any only to match h	ionigerated Display Case	

Dry 🚺 Heated 🛞 Refrigerated

Rear Door Lock (Service Units Only)



# NEW UNDER-COUNTER & IN-COUNTER DISPLAY CASES

# UNDER-COUNTER/IN-COUNTER REFRIGERATED SELF-SERVE

Square (S) or Curved	(C) End Profile
----------------------	-----------------

MODEL	(L X D X H)	ELECTRICAL	SHIP WEIGHT
UNDER-COUNTE	R REFRIGERATED 🋞		
UCR3633C	35.7" x 34" x 32.5"	120/60/1	450
UCR4833C	47.7" x 34" x 32.5"	120/60/1	605
UCR6033C	59.7" x 34" x 32.5"	120/60/1	760
UCR7233C	71.7" x 34" x 32.5"	120/60/1	915
UCR3633S	35.7" x 34" x 32.5"	120/60/1	450
UCR4833S	47.7" x 34" x 32.5"	120/60/1	605
UCR6033S	59.7" x 34" x 32.5"	120/60/1	760
UCR7233S	71.7" x 34" x 32.5"	120/60/1	915
UNDER-COUNTE	R REFRIGERATED SLIM-L	LINE 🛞	
UCRSL3633C	35.7" x 24" x 32.5"	120/60/1	365
UCRSL4833C	47.7" x 24" x 32.5"	120/60/1	495
UCRSL6033C	59.7" x 24" x 32.5"	120/60/1	620
UCRSL7233C	71.7" x 24" x 32.5"	120/60/1	750
UCRSL3633S	35.7" x 24" x 32.5"	120/60/1	365
UCRSL4833S	47.7" x 24" x 32.5"	120/60/1	495
UCRSL6033S	59.7" x 24" x 32.5"	120/60/1	620
UCRSL7233S	71.7" x 24" x 32.5"	120/60/1	750
OPTIONS			
Laminate Base			
Formica® St	tandard Offerings (Finishings End	ding in -58, -NT and -4	3)
Wilsonart® \$	Standard Offerings (Finishings Ei	nding in -38 and -60)	
Stainless Steel Exterio	r In Lieu of Laminate		
6" Legs			
Stainless Steel Interior	(Includes Step Riser)		
White Interior (Includes	s Step Riser)		
Condensate Evaporato 120V / 15A Circuit Red	r Assembly – Required If No Dra quired) (Remote Only)	ain Available (Field Insta	all Kit, Dedicated
	Lieu of Pan) (Remote Standard v	vith Condensate Pump	
	th Indoor Condensing Unit (EEV Ind		
Remote Refrigeration with	th Outdoor Condensing Unit (EEV I	Included) Standard with	Condensate Pump
Remote Refrigeration with	thout Compressor Supplied (EEV I	ncluded) Standard with (	Condensate Pump
			· ·
Glass Shelf In Lieu of			
Glass Shelf In Lieu of S Black Metal Shelf In Li	•		
	eu of Step Riser		
Black Metal Shelf In Li	eu of Step Riser Glass (Pair)		



Model UCRSL4833C



Model UCRSL4833S



The Signature of Quality



Model VRSS7278C-QS



ELEMENTS COUNTERTOP Counter not included



Model ELPRSS4 / ESSRC5052



Model EIMSS84SC-3

# VISION SERIES QUICK-SHIP DISPLAY CASES

MODEL	(L X D X H)	ELECTRICAL	SHIP WEIGHT		
REFRIGERATED	SELF-SERVE 🛞				
VRSS3678C - QS	36" x 33" x 78"	120/60/1	490		
VRSS4878C - QS	47.25" x 33" x 78"	208-240/60/1	580		
VRSS7278C - QS	71.25" x 33" x 78"	208-240/60/1	800		
*Includes Self-Cleanin	*Includes Self-Cleaning Condenser, Curved Glass Ends, and Shelf Lights				

# ELEMENTS DISPLAY CASES

MODEL	(L X D X H)	ELECTRICAL	SHIP WEIGH
REFRIGERATED	SERVICE - REAR MOUN	ІТ 🛞	
ERR3628	36" x 29.7" x 28"	120/60/1	390
ERR4828	48" x 29.7" x 28"	120/60/1	450
REFRIGERATED	SELF-SERVE - REAR M	OUNT 🛞	
ERR3628SS	36" x 29.7" x 28"	120/60/1	400
ERR4828SS	48" x 29.7" x 28"	120/60/1	460
HEATED SERVIC	E 🚺		
EH2428	24" x 29.7" x 28"	120/60/1	290
EH3628	36" x 29.7" x 28"	120/60/1	297
EH4828	48" x 29.7" x 28"	120/60/1	375
HEATED SELF-S	ERVE 🚺		
EH2428SSD	24" x 29.7" x 28"	120/60/1	290
EH3628SSD	36" x 29.7" x 28"	120/60/1	333
EH4828SSD	48" x 29.7" x 28"	120/60/1	375
LOW PROFILE R	EFRIGERATED SELF-SE	RVE 🛞	
ELPRSS3	34.6" x 34" x 46"	120/60/1	469
ELPRSS4	46.6" x 34" x 46"	120/60/1	576
ELPRSS6	70.6" x 34" x 46"	208-240/60/1	750
•	or Assembly Field Install Kit A Circuit Required) (for ELPRS	S6 only)	
*Optional Field Install	Caster Kit - Shipped Loose		
CONVERTIBLE S	SERVICE OVER REFRIGE	RATED SELF-SERV	′E 🛞
ESSRC5052	50" x 34" x 52"	208-240/60/1	720
ESSRC5952	59" x 34" x 52"	208-240/60/1	845
ESSRC7752	77" x 34" x 52"	208-240/60/1	970
*Optional Field Install	Caster Kit - Shipped Loose		
ISLAND REFRIG	ERATED SELF-SERVE 🤅	*	
EIMSS60SC-3	60" x 40" x 60"	208-240/60/1	910
EIMSS84SC-3	84" x 40" x 60"	208-240/60/1	1375
•	or Assembly - Required if No Di cated 240V 20A Circuit Require		

\*Optional Field Install Caster Kit - Shipped Loose





# DISPLAY CASE APPLICATIONS


















**FEDERAL INDUSTRIES** 

A Standex Company

215 Federal Avenue, Belleville, Wisconsin, 53508-9201 **Phone:** 800-356-4206 | **Fax:** 608-424-3234 **Email:** geninfo@federalind.com | **Website:** federalind.com





